

service bulletin

Panel assembly for Triumph TR7

Smiths Industries Instrument Code IP 6807/ Series

This range of panels is used in the Triumph TR7 sports car variants. The Equipment Schedules will show which panel is fitted to each version.

The IP 6807 series is a significant development in packaged instrumentation in that all the major service items (except the printed circuit) can be withdrawn without access to the rear of the panel being needed.

The panel incorporates :-

Speedometer - Nemag MK V trip with special connection

Tachometer - Thick film type

Battery Condition Indicator - Bimetal Indicator

Fuel Gauge - Air cored

Temperature Indicator - Air cored

Clock - Transistorised CTJ type

Warning lights

Removing the Front Panel - In car

With the front panel removed the instruments and bulbs can be withdrawn.

Proceed as follows:-

Remove the radio speaker grille using a wide bladed screwdriver as a lever. Remove the six pozidrive screws retaining the instrument cowl and swing it rearwards to disengage the side tongue from the facia. Then lift and remove. Remove the three pozidrive screws and washers at the top of the package which retain the window. Slide the window upwards following the path of its natural arc. Care should be taken to avoid scratching the window. Remove front mask.

Removing the complete Panel from the car Refer to Triumph instructions

Re noving the Instruments (except Clock)
All the instruments except the clock are mounted
with lugs formed on the dial and retained by
self-tapping screws. (27). If these screws are
removed, the instruments may be CAREFULLY

withdrawn by holding the dial between the fingers and pulling gently taking care to avoid damaging the pointer.

The speedometer dial mounting lugs incorporate anti-vibration mounting grommets (15).

Removing the Clock

The clock is mounted on a plate (8) which is retained in the panel by the same type of screws (27) as the other small instruments.

The complete clock assembly should now be manogured out of the panel, drawing the reset stem through the back of the case. Detach the reset stem (37).

If the clock requires replacement this plate must be detached as it is not included in the clock code. It is attached to the clock by two nuts (6) and washers (7).

Removing Warning Light Bulbs

The warning light boxes can be removed by pulling them gently away from their mounting pegs. The capless bulbs (5) are then simply pulled out of their holders using two fingers.

Alternatively, if rear access to the panel is available, the bulb holders can be rotated half a turn anti-clockwise, withdrawn and the bulb separated.

Removing Illumination Bulbs

Illumination bulbs (11) may be removed either from the back or front of the panel.

If they are removed from the FRONT, the adjacent instruments must be withdrawn and the green filter domes (14) prised away from the case. GREAT CARE is needed in this operation to avoid breaking the case lugs. The bulbs are then withdrawn as for the warning lights.

If the bulbs are withdrawn from the REAR, the holders should be rotated, anti-clockwise, half a turn and withdrawn.



SMITHS INDUSTRIES LIMITED

Ref. No. S6230

Removing the Printed Circuit

The printed circuit can only be detached with the panel removed from the car.

Because of the difficulties which can be experienced in removing the contact clips (34) with the instruments in place, it is recommended that all instruments are removed before the circuit is detached.

The printed circuit is retained by the contact clips, (34) bulb holders (39,45) and fasteners (38, 46).

Reassembly

Reassembly is the reverse of dismantling but great care is needed to avoid damage to:

The instrument pointers
Illumination bulb filter retaining lugs
Printed circuit

TESTING DETAILS

Speedometer SN 5365/00S and SN 5365/01S

This is a MK V trip instrument operating at the revolutions listed below, and can be tested through the normal channels

SN 5365/00S 1000 RPM MPH SN 5365/01S 620 RPK KPH

Tachometer RVC 6419/00F

This is the latest thick film integrated circuit voltage triggered type instrument and car be tested through the normal channels.

Fuel and Temperature Indicators

These are of the latest air cored type movement and can be tested using the SR/D409 instrument tester

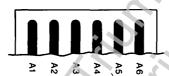
Battery Condition Indicator

This is of the bi-metal type and can be tested against a known good voltmeter.

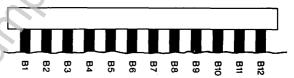
Clock

This has a transistorised movement and runs direct from the cars electrical system. It can be tested by connection to a 12 volt supply, blade terminal positive, stud negative.

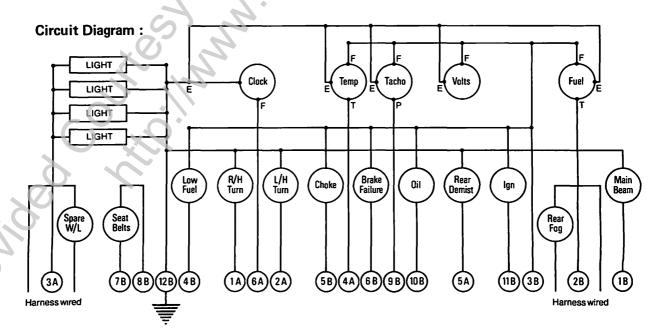
Multi-plug Connectors as viewed from rear of panel:



Plug A. Left of Speedometer



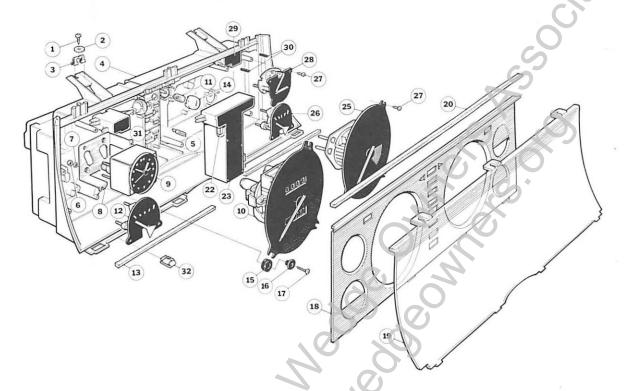
Plug B. Above Tachometer



Triumph TR7 (Bullet) Panel IP 6807/00S

Screw No. 6 x ½ long type A B, pozidrive OR Screw No. 6 x ½ long pan head type B 30.216-118-11 3 3	Trium	ph TR7 (Bullet) Panel IP 6807/00S		.0
OR Screw No. 6 x ½ long pan head type B 30-216-118-11 3 3 Special nut No. 6 AB thread 30-272-156-34 3 3 Special nut No. 6 AB thread 30-272-156-34 3 3 3 3-272-156-34 3 3 3 3-272-156-34 3 3 3 3-272-156-34 3 3 3 3-272-156-34 3 3 3 3-272-156-34 3 3 3 3-272-156-34 3 3 3 3 3 3 3 3 3 3 3 3 3 3 3 3 3 3	/tem	Description	Code	Quantity
3 Special nut No. 6 AB thread 3 0-272-156-34 3 Special nut No. 6 AB thread 3 0-272-156-34 3 3 Special nut No. 6 AB thread 3 0-272-156-34 3 3 3 Special nut No. 6 AB thread 3 0-272-156-34 3 3 3 0-272-156-31 5 Bulb capless 1.2w 12 volt 4 0-621-109-86 11 Spring Washer 2 0-181-1008-11 2 Spring Washer 2 0-181-1008-11 2 Spring Washer 3 1-634-621-01 3 Speedometer 5 SN 5365/00S 1 SN 5365/00S 1 SN 5365/00S 1 SN 5365/00S 1 SN 5365/00S 1 SN 5365/00S 1 SN 5365/00S 1 SN 5365/00S 1 SN 5365/00S 1 SN 5365/00S 1 SN 5365/00S 1 SN 5365/00S 1 SN 5365/00S 1 SN 53	1			
3 Special nut No. 6 AB thread 4 Back case 3 1-713-143-01 1 5 Bulb capless 1.2w 12 volt 6 Nut M4 BS 3692-8 20-271-1050-11 2 7 Spring Washer 20-181-1008-11 2 8 Mounting plate clock 31-634-621-01 1 9 Clock CTJ 3702/00 1 10 Speedometer SN 5365/00S 1 11 Bulb Capless 2.2w 12 volt 12 Temperature Indicator ACT 8102/00 1 13 Foam strip 14 Moulded lamp cover 31-712-107-00 4 15 Grommet 30-781-31 3 16 Flange spacer 31-334-703-03 3 17 Screw No. 6 x % long type AB 30-216-1005-19 3 18 Front mask 31-775-756-0 1 19 Window 31-786-52-00 1 20 Foam strip 1815-310 1 x 387 mm 22 Foam pad 31-755-74-71 2 23 Warning light box 41-778-185-00 1 24 Lampholder 40-745-883 1 25 Tachometer RV C 6419/00F 1 26 Fuel Indicator 27 Screw No. 4 x 3/8 long type AB 30-216-1004-19 11 30 Rubber tube Battery Condition Indicator 29 Warning light tube (rear demist) 41-718-186-01 1 32 Captive nut No. 8 type AB 30-222-01 1 31 Warning light tube (rear demist) 31 Warning light tube (rear demist) 32 Captive nut No. 8 type AB 30-2216-107-19 13 31 Warning light tube (rear demist) 31 Warning light tube (rear demist) 32 Captive nut No. 8 type AB 33 Printed circuit 31-865-189-50 1 34 Contact clips 35 Screw No. 4 x 4 long type AB. 36 Remote control (Clock) 37-716-608-00 2 38 Button fasteners 30-736-331-01 3 39 Lampholder 40-745-889 10 40 Flexible drive mounting 41 Screw No. 6 x 5/8 long type B 30-216-119-19 2 41 Flange spacer 31-716-608-00 2 43 Grommet 44 Mounting pad 45 Lampholder 40-745-880 4	2	— · · · · · · · · · · · · · · · · · · ·		
## Back case 31-713-143-01 1 ## Baub capless 1.2w 12 volt 40-621-109-86 11 ## Baub capless 1.2w 12 volt 40-621-109-86 11 ## Mounting plate clock 31-634-621-01 1 ## Mounting plate clock 31-634-621-01 1 ## Mounting plate clock CTJ 3702/00 1 ## Clock CTJ 3702/00 3 ##				
5 Bulb capless 1.2w 12 volt 6 Nut M4 BS 3692-8 7 Spring Washer 20-181-1008-11 2 7 Spring Washer 8 Mounting plate clock 11-634-621-01 9 Clock CTJ 3702/00 10 Speedometer SN 5365/00S 1 11 Bulb Capless 2.2w 12 volt 12 Temperature Indicator ACT 8102/00 13 Foam strip 1815-309 14 Moulded lamp cover 15 Grommet 16 Flange spacer 30-781-611 31 Foam Strip 18 Front mask 17 Screw No. 6 x x long type AB 30-216-1005-19 3 Warning light tobe (beam) 25 Fuel Indicator ACT 8103/00 1 1 x 387 mm 1 x 387 mm 22 Foam pad 31-755-714-71 23 Warning light tobe (beam) 41-718-186-01 29 Warning light tube (beam) 30 Rubber tube 11 Remove AB 30 -216-1004-19 31 To Screw No. 4 x 3/8 long type AB 30-216-1004-19 31 To Screw No. 4 x 3/8 long type AB 30-216-1004-19 31 To Screw No. 4 x 3/8 long type AB 30-216-1004-19 31 To Screw No. 4 x 3/8 long type AB 30-216-1004-19 30 Rubber tube 11 To Screw No. 4 x 3/8 long type AB 30-216-1004-19 30 Rubber tube 11 To Screw No. 4 x 3/8 long type AB 30-216-1004-19 30 Rubber tube 11 To Screw No. 4 x 3/8 long type AB 30-216-1004-19 31 Warning light tube (fear demist) 31 Warning light tube (fear demist) 32 Captive nut No. 8 type AB 30-216-1004-19 31 Warning light tube (fear demist) 31 Warning light tube (fear demist) 32 Captive nut No. 8 type AB 30-216-1007-19 31 Remote control (Clock) 31-885-819-50 41 To Screw No. 4 x x long type AB 30-216-1007-19 31 Remote control (Clock) 41-741-183-00 41 Flexible drive mounting 31 Lampholder 40 Flexible drive mounting 31 Lampholder 40 Flexible drive mounting 31-716-608-00 41 Mounting pad 41 Mounting pad 45 Lampholder 40-745-880 40 Flexible drive mounting 31-716-418-00 41 Mounting pad 45 Lampholder 40-745-880		•		
6 Nut M4 BS 3892-8 7 Spring Washer 8 Mounting plate clock 9 Clock 10 Speedometer 11 Bulb Capless 2.2w 12 volt 12 Temperature Indicator 13 Foam strip 14 Moulded lamp cover 15 Grommet 16 Flange spacer 17 Serew No. 6 x % long type AB 18 Front mask 19 Window 19 Foam strip 19 Window 10 Foam strip 10 Fange spacer 10 Foam strip 10 Window 11 Foam strip 10 Window 11 Warning light toox 11 Augustion AC 8103/00 11 Augustion AC 8103/00 12 Foam strip 14 Moulded lamp cover 15 Grommet 16 Flange spacer 17 Screw No. 6 x % long type AB 18 Front mask 19 Window 10 Foam strip 18 Foam strip 19 Window 10 Foam strip 11 Foam strip 12 Foam pad 13 Foam Strip 14 Foam strip 15 Foam pad 16 Fall Indicator 17 Screw No. 4 x 3/8 long type AB 18 Foam pad 19 Warning light tube (beam) 10 Foam strip 10 Foam strip 11 Foam strip 11 Foam strip 12 Foam pad 13 Foam strip 14 Foam strip 15 Foam pad 16 Fall Indicator 17 Screw No. 4 x 3/8 long type AB 18 Foam pad 19 Warning light tube (rear demist) 10 Foam strip 11 Foam strip 11 Foam strip 12 Foam pad 13 Foam strip 14 Foam strip 15 Foam pad 16 Foam strip 17 Foam strip 17 Foam strip 18 Foam strip 19 Foam strip 10 Foam strip 10 Foam strip 10 Foam strip 10 Foam strip 11 Foam strip 11 Foam strip 11 Foam strip 11 Foam strip 12 Foam pad 11 Foam strip 12 Foam pad 12 Foam pad 13 Foam strip 14 Foam pad 14 Foam pad 15 Foam pad 16 Foam pad 17 Foam strip 17 Foam strip 18 Foam pad 18 Foam pad 19 Foam strip 19 Foam strip 10 Foam st	5			11 (5)
8 Mounting plate clock 31-634-621-01 i 9 Clock CTJ 3702/00 1 10 Speedometer SN 5365/00S 1 11 Bulb Capless 2.2w 12 volt 40-621-109-74 4 12 Temperature Indicator ACT 8102/00 1 13 Foam strip 1815-309 2 x 176 mm 14 Moulded lamp cover 31-712-107-00 4 15 Grommet 30-781-01 3 16 Flangs spacer 31-324-703-03 3 17 Screw No. 6 x ½"long type AB 30-216-1005-19 3 18 Front mask 31-717-756-0 1 19 Window 31-786-523-00 1 20 Foam strip 1815-310 1 x 387 mm 21 Foam strip 1815-310 1 x 387 mm 22 Foam pad 31-755-714-71 2 23 Warning light box 41-718-135-00 1 24 Lampholder 40-745-883 1 25 Tachometer RVC 6419/00F 1 26 Fuel Indicator ACF 8103/00 1 27 Screw No. 4 x 3/8" long type AB 30-216-1004-19 11 28 Battery Condition Indicator BV 8115/00 1 29 Warning light tube (beam) 41-718-186-01 1 30 Rubber tube 1817-135 4 x 9 mm 31 Warning light tube (rear demist) 41-718-186-00 1 32 Captive nut No. 3 type AB 30-272-401-34 2 33 Printed circuit 31-865-189-50 1 34 Contact clips 31-385-512 13 35 Screw No. 4 x ½ long type A.B. 30-226-107-19 13 36 Remote control (Clock) 41-741-183-00 1 37 Remote control (Clock) 41-741-183-00 1 38 Button fasteners 30-736-331-01 3 39 Lampholder 40-745-889 10 41 Flangs spacer 31-716-608-00 2 42 Flangs spacer 31-716-608-00 2 43 Grommet 30-781-613 2 44 Mounting pad 31-716-141-00 1 45 Lampholder 40-745-880 4	6	Nut M4 BS 3692-8	20-271-1050-11	
9 Clock CTJ 3702/00 1 * 10 Speedometer SN 5365/00S 1 11 Bulb Capless 2.2w 12 volt 40-621-109-74 4 12 Temperature Indicator ACT 8102/00 1 13 Foam strip 1815-309 2 x 176 mm 14 Moulded lamp cover 31-712-107-00 4 15 Grommet 30-781-31 3 16 Flangs spacer 31-324-705-03 3 17 Screw No. 6 x ½"long type AB 30-216-1005-19 3 18 Front mask 31-717-756-01 1 19 Window 31-786-523-00 1 20 Foam strip 1815-310 1 x 387 mm 21 Foam pad 31-755-714-71 2 23 Warning light box 41-718-135-00 1 24 Lampholder 40-748-883 1 25 Foul Indicator ACF 8103/00 1 26 Fuel Indicator ACF 8103/00 1 27 Screw No. 4 x 3/8" long type AB 30-216-1004-19 11 28 Battery Condition Indicator BV 8115/00 1 29 Warning light tube (beam) 41-718-186-00 1 30 Rubber tube B1817-135 4 x 9 mm 31 Warning light tube (fear demist) 41-718-186-00 1 32 Captive nut No. 8 type AB 30-272-401-34 2 33 Printed circuit 31-865-189-50 1 34 Contact clips 31-855-12 13 35 Screw No. 4 x ½ long type AB 30-272-401-34 2 37 Remote control (Clock) 41-741-182-00 1 38 Remote control (Clock) 41-741-182-00 1 39 Lampholder 40-745-889 10 40 Flaxible drive mounting 31-715-141-00 1 41 Screw No. 6 x 5/8" long type B 30-216-119-19 2 42 Flange spacer 31-716-608-00 2 43 Grommet 30-781-613 2 44 Mounting pad 31-716-141-00 1 45 Lampholder 40-745-860 4				201
* 10 Speedometer SN 5365/00S 1 11 Bulb Capless 2.2w 12 volt 40-621-109-74 4 12 Temperature Indicator ACT 8102/00 1 13 Foam strip 1815-309 2 x 176 mm 14 Moulded lamp cover 31-712-107-00 4 15 Grommet 30-781-31 3 16 Flange spacer 31-334-703-03 3 17 Screw No. 6 x ½"long type AB 30-216 1005-19 3 18 Front mask 31 717-756-01 1 19 Window 31-786-523-00 1 19 Window 31-786-523-00 1 20 Foam strip 1815-310 1 x 387 mm 22 Foam pad 31-755-74-71 2 23 Warning light box 41-718-185-00 1 24 Lampholder 40-745-883 1 25 Tachometer RVC 6419/00F 1 26 Fuel Indicator ACF 8103/00 1 27 Screw No. 4 x 3/8 long type AB 30-216-1004-19 11 28 Battery Condition Indicator BV 8115/00 1 29 Warning light tube (beam) 41-718-186-01 1 30 Rubber tube 1817-135 4 x 9 mm 31 Warning light tube (rear demist) 41-718-186-01 1 32 Captive nut No. 8 type AB 30-272-401-34 2 33 Printed circuit 31-865-189-50 1 34 Contact clips 31-385-512 13 35 Screw No. 4 x ½ long type A.B. 30-216-107-19 13 36 Remote control (Trip) 41-741-183-00 1 37 Remote control (Clock) 41-741-182-00 1 38 Button fasteners 30-736-331-01 3 39 Lampholder 40-745-889 10 41 Screw No. 6 x 5/8 long type B 30-216-119-19 2 42 Flange spacer 31-716-608-00 2 43 Grommet 30-781-613 2 44 Mounting pad 31-716-148-00 1 45 Lampholder 40-745-860 4				
11 Bulb Capless 2.2w 12 volt 12 Temperature Indicator 13 Foam strip 14 Moulded lamp cover 13 1-712-107-00 15 Grommet 16 Flange spacer 17 Screw No. 6 x ½"long type AB 18 Front mask 17 Foam strip 18 18-309 18 Front mask 17 Foam strip 18 18 Front mask 18 Front mask 19 Window 19 Foam strip 10 Foam strip 11 Foam strip 11 Foam strip 12 Foam pad 13 Foan Foa Foam strip 14 Foam strip 15 Foam pad 16 Foam strip 17 Foam strip 18 Foam pad 17 Foa Foa Foam pad 17 Foam pad 18 Foam pad 18 Foam pad 19 Foam pad 10 Foam strip 11 Foam pad 11 Foam pad 12 Foam pad 14 Foam pad 15 Foam pad 16 Foam pad 17 Foa Foam pad 17 Foa Foam pad 17 Foa Foam pad 17 Foam pad 18 Foam pad 19 Foam pad 10 Foam p				(4)
12 Temperature Indicator 13 Foam strip 1815-309 2 x 176 mm 14 Moulded lamp cover 31-712-107-00 4 15 Grommet 30-781-611 3 Screw No. 6 x ½'long type AB 30 216 1005-19 3		•		
13 Foam strip 14 Moulded lamp cover 31-712-107-00 15 Grommet 30-781-01 16 Flange spacer 31-334-705-03 3 3 3 3 3 3 3 3 3 3 3 3 3 3 3 3 3 3 3				4
14 Moulded lamp cover 31-712-107-00 4 15 Grommet 30-781-511 3 16 Flangs spacer 31-33-4-705-03 3 17 Screw No. 6 x ½ long type AB 30-216-1005-19 3 18 Front mask 31-717-756-01 1 19 Window 31-786-522-00 1 20 Foam strip 815-310 1 x 387 mm 21 Foam pad 31-755-714-71 2 23 Warning light box 41-718-35-00 1 24 Lampholder 40-745-883 1 25 Tachometer RV G 6419/00F 1 26 Fuel Indicator ACF 8103/00 1 27 Screw No. 4 x 3/8 long type AB 30-216-1004-19 11 28 Battery Condition Indicator BV 8115/00 1 29 Warning light tube (beam) 41-718-186-00 1 30 Rubber tube 8187-135 4 x 9 mm 31 Warning light tube (rear demist) 41-718-186-00 1 32 Captive nut No. 8 type AB 30-272-401-34 2 33 Printed circuit 31-865-189-50 1 34 Contact clips 31-385-512 13 35 Screw No. 4 x ¼ long type A.B. 30-216-107-19 13 36 Remote control (Clock) 41-741-183-00 1 37 Remote control (Clock) 41-741-183-00 1 38 Button fasteners 30-736-331-01 3 39 Lampholder 40-745-889 10 41 Screw No. 6 x 5/8 long type B 30-216-119-19 2 42 Flange spacer 31-716-608-00 2 43 Gromnet 30-781-613 2 44 Mounting pad 31-716-618-00 1				2 v 176 mm
15 Grommet 30-781-811 3 16 Flange spacer 31-324 703-03 3 17 Screw No. 6 x ½"long type AB 30-216-1005-19 3 18 Front mask 31717-756-01 1 19 Window 31-786-523-00 1 20 Foam strip 815-310 1 x 387 mm 22 Foam pad 31-755-714-71 2 23 Warning light box 41-718-185-00 1 24 Lampholder 40-745-883 1 25 Tachometer R VC 6419/00F 1 26 Fuel Indicator ACF 8103/00 1 27 Screw No. 4 x 3/8 long type AB 30-216-1004-19 11 28 Battery Condition Indicator BV 8115/00 1 29 Warning light tube (beam) 41-718-186-01 1 30 Rubber tube 1817-135 4 x 9 mm 31 Warning light tube (rear demist) 41-718-186-00 1 32 Captive nut No. 8 type AB 30-272-401-34 2 33 Printed circuit 31-865-189-50 1 34 Contact clips 31-385-512 13 35 Screw No. 4 x ½" long type A.B. 30-216-107-19 13 36 Remote control (Trip) 41-741-183-00 1 37 Remote control (Clock) 41-741-182-00 1 38 Button fasteners 30-736-331-01 3 39 Lampholder 40-745-889 10 41 Screw No. 6 x 5/8" long type B 30-216-119-19 2 42 Flange space 31-716-608-00 2 43 Grommet 30-781-613 2 44 Mounting pad 31-716-618-00 1		· · · · · · · · · · · · · · · · · · ·		2 X 1/0 mm
16 Flange spacer 31-334-703-03 3 17 Screw No. 6 x ½"long type AB 30-216-1005-19 3 18 Front mask 31-717-756-01 1 19 Window 31-786-523-00 1 20 Foam strip 1815-310 1 x 387 mm 21 Foam pad 31-755-7/4-71 2 23 Warning light box 41-718-135-00 1 24 Lampholder 40-745-883 1 25 Tachometer R VC 6419/00F 1 26 Fuel Indicator ACF 8103/00 1 27 Screw No. 4 x 3/8" long type AB 30-216-1004-19 11 28 Battery Condition Indicator BV 8115/00 1 29 Warning light tube (beam) 41-718-186-01 1 30 Rubber tube 1817-135 4 x 9 mm 31 Warning light tube (rear demist) 41-718-186-00 1 32 Captive nut No. 8 type AB 30-272-401-34 2 33 Printed circuit 31-865-189-50 1 34 Contact clips 31-385-512 13 35 Screw No. 4 x x long type A.B. 30-272-401-34 2 37 Remote control (Trip) 41-741-183-00 1 38 Button fasteners 30-736-331-01 3 39 Lampholder 40-745-889 10 40 Flexible drive mounting 31-715-141-00 1 41 Sirew No. 6 x 5/8" long type B 30-216-119-19 2 42 Flange spacer 31-716-608-00 2 43 Grommet 30-781-613 2 44 Mounting pad 31-716-618-00 1		•		3
17 Screw No. 6 x ½*long type AB 18 Front mask 11-71-756-01 19 Window 20 Foam strip 21 Foam pad 22 Foam pad 23 1-755-714-71 23 Warning light box 24 Lampholder 25 Tachometer 26 Fuel Indicator 27 Screw No. 4 x 3/8 long type AB 28 Battery Condition Indicator 29 Warning light tube (beam) 30 Rubber tube 31 Warning light tube (rear demist) 31 Warning light tube (rear demist) 32 Captive nut No. 8 type AB 30-272-401-34 32 Printed circuit 31-865-189-50 34 Contact clips 35 Screw No. 4 x ¼ long type A.B. 30-216-107-19 31 Remote control (Clock) 31-385-512 32 Remote control (Clock) 41-718-182-00 41-741-182-00 4				
19 Window 31-786-523-00 1 20 Foam strip 1815-310 1 x 387 mm 22 Foam pad 31-755-714-71 2 23 Warning light box 41-718-135-00 1 24 Lampholder 40-745-883 1 25 Tachometer R VC 6419/00F 1 26 Fuel Indicator AC F 8103/00 1 27 Screw No. 4 x 3/8 long type AB 30-216-1004-19 11 28 Battery Condition Indicator BV 8115/00 1 29 Warning light tube (beam) 41-718-186-01 1 30 Rubber tube 1817-135 4 x 9 mm 31 Warning light tube (rear demist) 41-718-186-00 1 32 Captive nut No. 8 type AB 30-272-401-34 2 33 Printed circuit 31-865-189-50 1 34 Contact clips 31-385-512 13 35 Screw No. 4 x ¼ long type A.B. 30-216-107-19 13 36 Remote control (Trip) 41-741-183-00 1 37 Remote control (Clock) 41-741-182-00 1 38 Button fasteners 30-736-331-01 3 39 Lampholder 40-745-889 10 40 Flexible drive mounting 31-715-141-00 1 41 Screw No. 6 x 5/8 long type B 30-216-119-19 2 42 Flange space 31-716-608-00 2 43 Gromnet 30-781-6413 2 44 Mounting pad 31-716-418-00 1 45 Lampholder 40-745-860 4	17		30-216-1005-19	0 3
20 Foam strip 1815-310 1 x 387 mm 22 Foam pad 31-755-714-71 2 23 Warning light box 41-718-135-00 1 24 Lampholder 40-745-883 1 25 Tachometer RVC 6419/00F 1 26 Fuel Indicator ACF 8103/00 1 27 Screw No. 4 x 3/8" long type AB 30-216-1004-19 11 28 Battery Condition Indicator BV 8115/00 1 29 Warning light tube (beam) 41-718-186-01 1 30 Rubber tube 1817-135 4 x 9 mm 31 Warning light tube (rear demist) 41-718-186-00 1 32 Captive nut No. 8 type AB 30-272-401-34 2 33 Printed circuit 31-865-189-50 1 34 Contact clips 31-385-512 13 35 Screw No. 4 x ½" long type A.B. 30-216-107-19 13 36 Remote control (Trip) 41-741-183-00 1 37 Remote control (Trip) 41-741-183-00 1 38 Button fasteners 30-736-331-01 3 39 Lampholder 40-745-889 10 40 Flexible drive mounting 31-715-141-00 1 41 Screw No. 6 x 5/8" long type B 30-216-119-19 2 42 Flange spacer 31-716-608-00 2 43 Grommet 30-781-613 2 44 Mounting pad 31-716-418-00 1 45 Lampholder 40-745-860 4	18	Front mask	31-717-756-01	1
22 Foam pad 31-755-714-71 2 23 Warning light box 41-718-135-00 1 24 Lampholder 40-745-883 1 25 Tachometer RVC 6419/00F 1 26 Fuel Indicator ACF 8103/00 1 27 Screw No. 4 x 3/8 long type AB 30-216-1004-19 11 28 Battery Condition Indicator BV 8115/00 1 29 Warning light tube (beam) 41-718-186-01 1 30 Rubber tube 1817-135 4 x 9 mm 31 Warning light tube (rear demist) 41-718-186-00 1 32 Captive nut No. 8 type AB 30-272-401-34 2 33 Printed circuit 31-865-189-50 1 34 Contact clips 31-385-512 13 35 Screw No. 4 x % long type A.B. 30-216-107-19 13 36 Remote control (Trip) 41-741-183-00 1 37 Remote control (Clock) 41-741-182-00 1 38 Button fasteners 30-736-331-01 3 39 Lampholder 40-745-889 10 40 Flexible drive mounting 31-715-141-00 1 41 Screw No. 6 x 5/8 long type B 30-216-119-19 2 42 Flange space 31-716-608-00 2 43 Grommet 30-781-613 2 44 Mounting pad 31-716-418-00 1 45 Lampholder 40-745-860 4				1
23 Warning light box 41-718-135-00 1 24 Lampholder 40 745-883 1 25 Tachometer R VC 6419/00F 1 26 Fuel Indicator ACF 8103/00 1 27 Screw No. 4 x 3/8 long type AB 30-216-1004-19 11 28 Battery Condition Indicator BV 8115/00 1 29 Warning light tube (beam) 41-718-186-01 1 30 Rubber tube 1817-135 4 x 9 mm 31 Warning light tube (rear demist) 41-718-186-00 1 32 Captive nut No. 8 type AB 30-272-401-34 2 33 Printed circuit 31-865-189-50 1 34 Contact clips 31-385-512 13 35 Screw No. 4 x ½ long type A.B. 30-216-107-19 13 36 Remote control (Trip) 41-741-183-00 1 37 Remote control (Clock) 41-741-182-00 1 38 Button fasteners 30-736-331-01 3 39 Lampholder 40-745-889 10 40 Flexible drive mounting 31-715-141-00 1 41 Screw No. 6 x 5/8 long type B 30-216-119-19 2 42 Flange spacer 31-716-608-00 2 43 Grommet 30-781-613 2 44 Mounting pad 31-716-418-00 1 45 Lampholder 40-745-860 4				
24 Lampholder 40-745-883 1 25 Tachometer RVC 6419/00F 1 26 Fuel Indicator ACF 8103/00 1 27 Screw No. 4 x 3/8 long type AB 30-216-1004-19 11 28 Battery Condition Indicator BV 8115/00 1 29 Warning light tube (beam) 41-718-186-01 1 30 Rubber tube 1817-135 4 x 9 mm 31 Warning light tube (rear demist) 41-718-186-00 1 32 Captive nut No. 8 type AB 30-272-401-34 2 33 Printed circuit 31-865-189-50 1 34 Contact clips 31-385-512 13 35 Screw No. 4 x ¼ long type A.B. 30-216-107-19 13 36 Remote control (Trip) 41-741-183-00 1 37 Remote control (Clock) 41-741-182-00 1 38 Button fasteners 30-736-331-01 3 39 Lampholder 40-745-889 10 40 Flexible drive mounting 31-715-141-00 1 41 Screw No. 6 x 5/8 long type B 30-216-119-19 2 42 Flange spacer 31-716-608-00 2 43 Grommet 30-781-613 2 44 Mounting pad 31-716-418-00 1 45 Lampholder				2
25 Tachometer RVC 6419/00F 1 26 Fuel Indicator ACF 8103/00 1 27 Screw No. 4 x 3/8 long type AB 30.216-1004-19 11 28 Battery Condition Indicator BV 8115/00 1 29 Warning light tube (beam) 41-718-186-01 1 30 Rubber tube 1817-135 4 x 9 mm 31 Warning light tube (rear demist) 41-718-186-00 1 32 Captive nut No. 8 type AB 30-272-401-34 2 33 Printed circuit 31-865-189-50 1 34 Contact clips 31-385-512 13 35 Screw No. 4 x ¼ long type A.B. 30-216-107-19 13 36 Remote control (Trip) 41-741-183-00 1 37 Remote control (Clock) 41-741-182-00 1 38 Button fasteners 30-736-331-01 3 39 Lampholder 40-745-889 10 40 Flexible drive mounting 31-715-141-00 1 41 Screw No. 6 x 5/8 long type B 30-216-119-19 2				1
26 Fuel Indicator ACF 8103/00 1 27 Screw No. 4 x 3/8" long type AB 30.216-1004-19 11 28 Battery Condition Indicator BV 8115/00 1 29 Warning light tube (beam) 41-718-186-01 1 30 Rubber tube 1817-135 4 x 9 mm 31 Warning light tube (rear demist) 41-718-186-00 1 32 Captive nut No. 3 type AB 30-272-401-34 2 33 Printed circuit 31-865-189-50 1 34 Contact clips 31-385-512 13 35 Screw No. 4 x ½" long type A.B. 30-216-107-19 13 36 Remote control (Trip) 41-741-183-00 1 37 Remote control (Clock) 41-741-182-00 1 38 Button fasteners 30-736-331-01 3 39 Lampholder 40-745-889 10 40 Flexible drive mounting 31-715-141-00 1 41 Screw No. 6 × 5/8" long type B 30-216-119-19 2 42 Flange spacer 31-716-608-00 2 </td <td></td> <td></td> <td></td> <td>1</td>				1
27 Screw No. 4 x 3/8 long type AB 30.216-1004-19 11 28 Battery Condition Indicator BV 8115/00 1 29 Warning light tube (beam) 41-718-186-01 1 30 Rubber tube 1817-135 4 x 9 mm 31 Warning light tube (rear demist) 41-718-186-00 1 32 Captive nut No. 8 type AB 30-272-401-34 2 33 Printed circuit 31-865-189-50 1 34 Contact clips 31-385-512 13 35 Screw No. 4 x ¼ long type A.B. 30-216-107-19 13 36 Remote control (Trip) 41-741-183-00 1 37 Remote control (Clock) 41-741-182-00 1 38 Button fasteners 30-736-331-01 3 39 Lampholder 40-745-889 10 40 Flexible drive mounting 31-715-141-00 1 41 Screw No. 6 x 5/8 long type B 30-216-119-19 2 42 Flange spacer 31-716-608-00 2 43 Grommet 30-781-613 2 44 Mounting pad 31-716-418-00 1 45 Lampholder 40-745-860 4				1
28 Battery Condition Indicator BV 8115/00 1 29 Warning light tube (beam) 41-718-186-01 1 30 Rubber tube 1817-135 4 x 9 mm 31 Warning light tube (rear demist) 41-718-186-00 1 32 Captive nut No. 3 type AB 30-272-401-34 2 33 Printed circuit 31-865-189-50 1 34 Contact clips 31-385-512 13 35 Screw No. 4 x ½ long type A.B. 30-216-107-19 13 36 Remote control (Trip) 41-741-183-00 1 37 Remote control (Clock) 41-741-182-00 1 38 Button fasteners 30-736-331-01 3 39 Lampholder 40-745-889 10 40 Flexible drive mounting 31-715-141-00 1 41 Screw No. 6 x 5/8 long type B 30-216-119-19 2 42 Flange spacer 31-716-608-00 2 43 Grommet 30-781-613 2 44 Mounting pad 31-716-418-00 1 45				11
29 Warning light tube (beam) 41-718-186-01 1 30 Rubber tube 1817-135 4 x 9 mm 31 Warning light tube (rear demist) 41-718-186-00 1 32 Captive nut No. 3 type AB 30-272-401-34 2 33 Printed circuit 31-865-189-50 1 34 Contact clips 31-385-512 13 35 Screw No. 4 x ¼ long type A.B. 30-216-107-19 13 36 Remote control (Trip) 41-741-183-00 1 37 Remote control (Clock) 41-741-182-00 1 38 Button fasteners 30-736-331-01 3 39 Lampholder 40-745-889 10 40 Flexible drive mounting 31-715-141-00 1 41 Screw No. 6 x 5/8 long type B 30-216-119-19 2 42 Flange spacer 31-716-608-00 2 43 Grommet 30-781-613 2 44 Mounting pad 31-716-418-00 1 45 Lampholder 40-745-860 4				1
30 Rubber tube 1817-135 4 x 9 mm 31 Warning light tube (rear demist) 41-718-186-00 1 32 Captive nut No. 8 type AB 30-272-401-34 2 33 Printed circuit 31-865-189-50 1 34 Contact clips 31-385-512 13 35 Screw No. 4 x ¼ long type A.B. 30-216-107-19 13 36 Remote control (Trip) 41-741-183-00 1 37 Remote control (Clock) 41-741-182-00 1 38 Button fasteners 30-736-331-01 3 39 Lampholder 40-745-889 10 40 Flexible drive mounting 31-715-141-00 1 41 Screw No. 6 x 5/8″long type B 30-216-119-19 2 42 Flange spacer 31-716-608-00 2 43 Grommet 30-781-613 2 44 Mounting pad 31-716-418-00 1 45 Lampholder 40-745-860 4				1
32 Captive nut No. 8 type AB 30-272-401-34 2 33 Printed circuit 31-865-189-50 1 34 Contact clips 31-385-512 13 35 Screw No. 4 x ½ long type A.B. 30-216-107-19 13 36 Remote control (Trip) 41-741-183-00 1 37 Remote control (Clock) 41-741-182-00 1 38 Button fasteners 30-736-331-01 3 39 Lampholder 40-745-889 10 40 Flexible drive mounting 31-715-141-00 1 41 Screw No. 6 x 5/8 long type B 30-216-119-19 2 42 Flange spacer 31-716-608-00 2 43 Grommet 30-781-613 2 44 Mounting pad 31-716-418-00 1 45 Lampholder 40-745-860 4				4 x 9 mm
33	31	Warning light tube (rear demist)	41-718-186-00	1
34 Contact clips 31-385-512 13 35 Screw No. 4 × ¼ long type A.B. 30-216-107-19 13 36 Remote control (Trip) 41-741-183-00 1 37 Remote control (Clock) 41-741-182-00 1 38 Button fasteners 30-736-331-01 3 39 Lampholder 40-745-889 10 40 Flexible drive mounting 31-715-141-00 1 41 Screw No. 6 × 5/8 long type B 30-216-119-19 2 42 Flange spacer 31-716-608-00 2 43 Grommet 30-781-613 2 44 Mounting pad 31-716-418-00 1 45 Lampholder 40-745-860 4				2
35 Screw No. 4 x ¼"long type A.B. 30-216-107-19 13 36 Remote control (Trip) 41-741-183-00 1 37 Remote control (Clock) 41-741-182-00 1 38 Button fasteners 30-736-331-01 3 39 Lampholder 40-745-889 10 40 Flexible drive mounting 31-715-141-00 1 41 Screw No. 6 x 5/8"long type B 30-216-119-19 2 42 Flange spacer 31-716-608-00 2 43 Gromnet 30-781-613 2 44 Mounting pad 31-716-418-00 1 45 Lampholder 40-745-860 4				1
36 Remote control (Trip) 41-741-183-00 1 37 Remote control (Clock) 41-741-182-00 1 38 Button fasteners 30-736-331-01 3 39 Lampholder 40-745-889 10 40 Flexible drive mounting 31-715-141-00 1 41 Screw No. 6 × 5/8"long type B 30-216-119-19 2 42 Flange spacer 31-716-608-00 2 43 Grommet 30-781-613 2 44 Mounting pad 31-716-418-00 1 45 Lampholder 40-745-860 4				
37 Remote control (Clock) 41-741-182-00 1 38 Button fasteners 30-736-331-01 3 39 Lampholder 40-745-889 10 40 Flexible drive mounting 31-715-141-00 1 41 Screw No. 6 × 5/8″long type B 30-216-119-19 2 42 Flange spacer 31-716-608-00 2 43 Grommet 30-781-613 2 44 Mounting pad 31-716-418-00 1 45 Lampholder 40-745-860 4				າວ 1
38 Button fasteners 30-736-331-01 3 39 Lampholder 40-745-889 10 40 Flexible drive mounting 31-715-141-00 1 41 Screw No. 6 × 5/8"long type B 30-216-119-19 2 42 Flange spacer 31-716-608-00 2 43 Grommet 30-781-613 2 44 Mounting pad 31-716-418-00 1 45 Lampholder 40-745-860 4				1
39 Lampholder 40-745-889 10 40 Flexible drive mounting 31-715-141-00 1 41 Screw No. 6 × 5/8"long type B 30-216-119-19 2 42 Flange spacer 31-716-608-00 2 43 Grommet 30-781-613 2 44 Mounting pad 31-716-418-00 1 45 Lampholder 40-745-860 4				3
40 Flexible drive mounting 31-715-141-00 1 41 Screw No. 6 x 5/8"long type B 30-216-119-19 2 42 Flange spacer 31-716-608-00 2 43 Grommet 30-781-613 2 44 Mounting pad 31-716-418-00 1 45 Lampholder 40-745-860 4				_
41 Screw No. 6 × 5/8"long type B 30-216-119-19 2 42 Flange spacer 31-716-608-00 2 43 Gromnet 30-781-613 2 44 Mounting pad 31-716-418-00 1 45 Lampholder 40-745-860 4				1
43 Grommet 30-781-613 2 44 Mounting pad 31-716-418-00 1 45 Lampholder 40-745-860 4				2
44 Mounting pad 31-716-418-00 1 45 Lampholder 40-745-860 4	42	Flange spacer	31-716-608-00	2
45 Lampholder 40-745-860 4	43			2
	44			1
40 0 700 007 04 4				4
46 Button fastener 30-736-337-01 1			30-/36-337-01	1
* Note on KPH versions item 10 is SN 5365/01S	* Note	on KPH versions item 10 is SN 5365/01S		

Instrument and Panel Assembly



Printed Circuit and Rear of panel

